

## **Technical data sheet**

#### Rotary actuator for butterfly valves

- Nominal torque 90 Nm (not constant)
- Nominal voltage AC 230 V
- Control Open-close
- Running time motor 35 s
- Optimum weather protection for use outdoors



### **Technical data**

Electrical data	Neminal valtage	AC 230 V
Electrical data	Nominal voltage	
	Nominal voltage frequency	50/60 Hz
	Nominal voltage range	AC 85265 V
	Power consumption in operation	6 W
	Power consumption in rest position	2 W
	Power consumption for wire sizing	11 VA
	Connection supply / control	Cable 1 m, 3 x 0.75 mm <sup>2</sup>
	Parallel operation	No
Functional data	Torque motor	Max. 90 Nm (not constant)
	Manual override	with push-button, can be locked
	Running time motor	35 s / 90°
	Sound power level motor	35 dB(A)
	Position indication	Yes
Safety	Protection class IEC/EN	II reinforced insulation
	Degree of protection IEC/EN	IP66
	EMC	CE according to 2014/30/EU
	Low voltage directive	CE according to 2014/35/EU
	Certification IEC/EN	IEC/EN 60730-1 and IEC/EN 60730-2-14
	Mode of operation	Туре 1
	Rated impulse voltage supply / control	2.5 kV
	Control pollution degree	4
	Ambient temperature	-3050°C
	Ambient temperature note	-4050°C for actuator with integrated heating
	Non-operating temperature	-4080°C
	Ambient humidity	100% r.H.
	Maintenance	Maintenance-free
Mechanical data	Connection flange	F05
Weight	Weight	5.8 kg

Safety notes



• This device has been designed for use in stationary heating, ventilation and air conditioning systems and must not be used outside the specified field of application, especially in aircraft or in any other airborne means of transport.

- · Caution: Power supply voltage!
- Only authorised specialists may carry out installation. All applicable legal or institutional installation regulations must be complied during installation.
- Junction boxes must at least correspond with enclosure IP degree of protection!
- The cover of the protective housing may be opened for adjustment and servicing. When it is closed afterwards, the housing must seal tight (see installation instructions).
- The switch for changing the direction of rotation may not be adjusted.
- The angle of rotation is not permitted to be subjected to mechanical limitation. It is forbidden to alter the mechanical end stops.
- The device may only be opened in the manufacturer's factory. It does not contain any parts that can be replaced or repaired by the user.



Safety notes	
	<ul> <li>The device contains electrical and electronic components and must not be disposed of as household refuse. All locally valid regulations and requirements must be observed.</li> </ul>
Product features	<ul> <li>The actuator is not designed for applications where chemical influences (gases, fluids) are present or for utilisation in corrosive environments in general.</li> <li>The actuator may not be used in plenary applications (e.g. suspended ceilings or raised floors).</li> <li>The materials used may be subjected to external influences (temperature, pressure, construction fastening, effect of chemical substances, etc.), which cannot be simulated in laboratory tests or field trials. In case of doubt, we definitely recommend that you carry out a test. This information does not imply any legal entitlement. Belimo will not be held liable and will provide no warranty.</li> <li>If cables which are not authorised for UL (NEMA) Type 4 applications are guided out of the unit, then flexible metallic cable conduits or suitable threaded cable conduits of equal value are to be used.</li> </ul>
Fields of application	The actuator is particularly suitable for utilisation in outdoor applications and is
	<ul> <li>rife actuator is particularly suitable for utilisation in outdoor applications and is protected against the following weather conditions:</li> <li>UV radiation</li> <li>rain / snow</li> <li>dirt / dust</li> <li>Humidity</li> <li>Changing atmosphere / frequent and severe temperature fluctuations (recommendation: use the actuator with integrated factory-installed heating which can be ordered separately to prevent internal condensation)</li> </ul>
Simple direct mounting	Simple direct mounting on the butterfly valve. The mounting orientation in relation to the butterfly valve can be selected in 90° (angle) increments.
Manual override	Manual override with push-button possible (the gear is disengaged for as long as the button is pressed or remains locked). The housing cover must be removed for manual override.
High functional reliability	The actuator is overload protected, requires no limit switches and automatically stops when the end stop is reached.
Combination valve/actuator	For valves with the following mechanical specifications in accordance with ISO 5211 F05: - Square stem head SW = 14 mm for form-fit coupling of the rotary actuator. - Hole circle d = 50 mm
Torque not constant	Due to the non linear torque characteristic the actuator can only be used for butterfly valves and not for other armatures.
	[Nm] 90 60 30 0 0 90 (°]

# DRC230G-5

Rotary actuator, IP66, Open-close, AC 230 V, 90 Nm, Running time motor 35 s

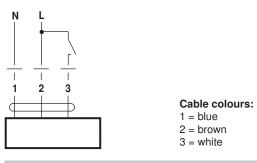


# Accessories

		Description	Туре
	Electrical accessories	Heating with adjustable thermostat	HT24-MG
Electrical ins	stallation		
Licothourma	Standton		
$\underline{\mathbb{N}}$	Notes	Caution: Power supply voltage!	

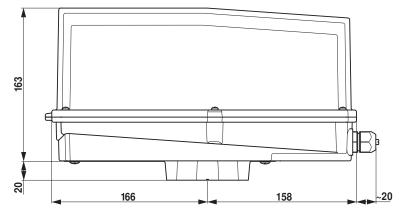
## Wiring diagrams

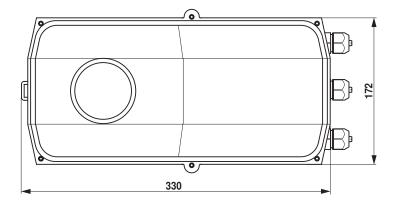
## AC 230 V, open-close



#### **Dimensions** [mm]

#### **Dimensional drawings**





### **Further documentation**

- Overview Valve-actuator combinations
- Data sheets for butterfly valves
- · Installation instructions for actuators and/or butterfly valves
- General notes for project planning